

DARAMALAN COLLEGE

.



C														
n	1.		C		•••••	•••••	•••••	••••	•••••	•••••	•••••	•••••	•••••	3
n	2. D			(G		c	•••••	•••••	•••••	•••••	••••••	6
n	3.					•••••	•••••	•••••	•••••	•••••	•••••	•••••	•••••	7
n	4. E				c	•••••	•••••	•••••	•••••	•••••	••••	•••••	••••••	8
n	5.					•••••	•••••	•••••	•••••	•••••	••••	•••••	••••••	8
n	6.			•	•••••	•••••	•••••	••••	•••••	•••••	•••••	•••••	••••••	8
n	7.					•••••	•••••	••••	•••••	•••••	•••••	•••••	••••••	10
n	8.	c			. 2	₫ .	•••••	•••••	•••••	•••••	••••	•••••	••••••	11
n	9.		,						c		1	•••••	••••••	12
n	10. <i>A</i>	Ac		c		l c	· · · · · · ·	•••••	•••••	•••••	••••	•••••	••••••	13
n	11.			•	•••••	•••••	•••••	•••••	•••••	•••••	•••••	•••••	••••••	15
n	12. I	F.	С	••••	•••••		•••••	•••••			••••			16



n 1. ⊠ c ⊠ c ' \mathbf{C} $\mathbf{E} \boxtimes$ ØΕ en kon anterior de la viva de la viva de la composition de la comp in and the property of all and a second contractions and a second contraction of the second contractions and the second contractions and the second contractions are second contractions are second contractions and the second contractions are second contractions are second contractions are second contractions and the second contractions are second co



⊠ c

\boxtimes

the control of the co





C c



D

⊠ с

∩ 2. D ⊠ C G ⊠ c





n 3.



```
c A c:
   ···· / / / // //
  c 🛛 L
    • • • • • • • • • • • • •
and the stage of the control of the second of the control of the c
```





n 7.

A c

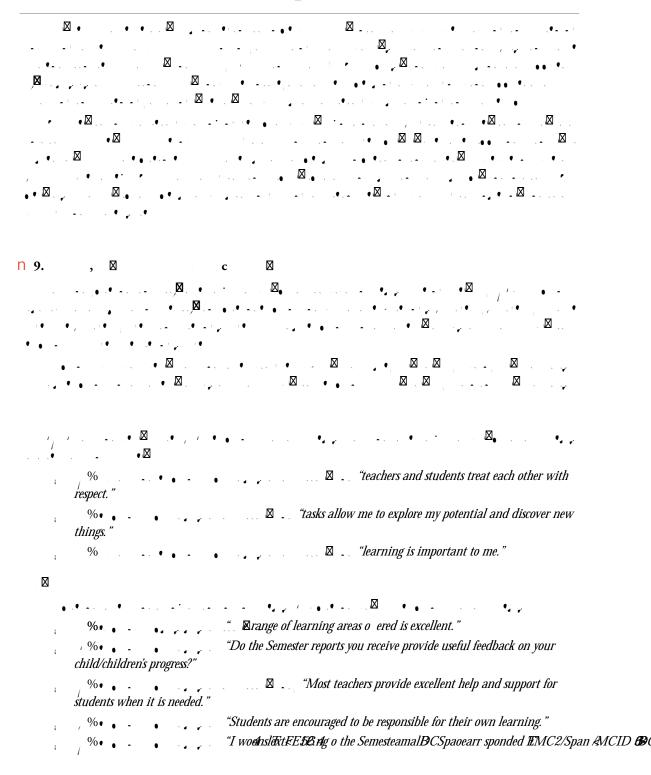
3 7 7 8 3 7 33 8 8 7 3 8 7 7	, , • , • , • , ·	, ,	, , , 🖾 , •	1.
---	-------------------	-----	-------------	----

N .	% A c	% А с	% F A c
. ⊠7	84.3%	83.2%	85.7%
. ⊠8	80.2%	80.1%	80.3%
. ⊠9	80.0%	80.1%	80.0%
. ⊠10	82.8%	85.4%	79.2%
A 🛭 🖺 🖺 7-10 🗳 2018	81.8%	82.2%	81.3%
⊠11	89.1%	90.9%	87.1%
⊠12	97.9%	98.4%	97.3%
A 🛭 🖺 🖺 11-12 🔻 2018	93.3%	94.5%	92.0%

N A c









∩ 10. Ac c ⊠ ⊠ c

A A

A A: 74.7

H AA: 99.7

A A	N 🛮	%	
99 +	2	1.2	
90 +	35	21.3	
80 +	68	41.5	AN 🛮
70 +	96	58.5	
65 +	112	68.3	C 🛭

. 🛛 E 🖺

 \mathbf{c} \mathbf{E} \mathbf{c}

The state of the s

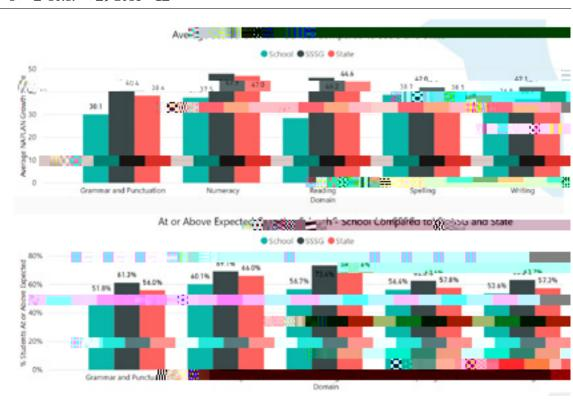
-			



c D			
,		.• ⊠	
AC /N	N 🛮		
g grade see a receptor	,		
produce and expenses			
production of the same of the			
, or the fact of the control of the	,		
The state of the s			
The second secon	<i>I</i> .		
A service of the	,		
process of the second	,		
Contractor	-		
1 · 2			
programme and all			
1 - <u>1 - 1 - 1 - 1 - 1 - 1 - 1 - 1 - 1 -</u>	/		
NA AN 2018			
B⊠ . A			
		,	
			•
🛮 •			
. • . Ø . •			, , , , , , , , , , , , , , , , , , ,
·	• • • • • • • • • • • • • • • • • • • •	, • · · · .	•



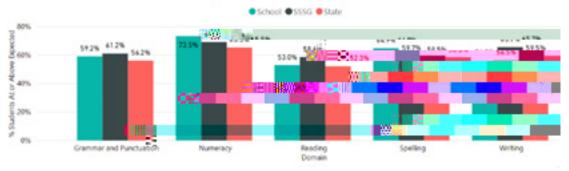
F ⊠ 10.1: ⊠9 2018 - G⊠



F ⊠ 10.1: ⊠7 2018 - G⊠

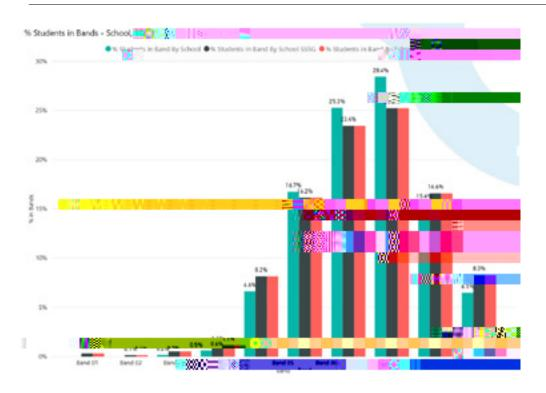


At or Above Expected Growth - School Compared to SSSG and State

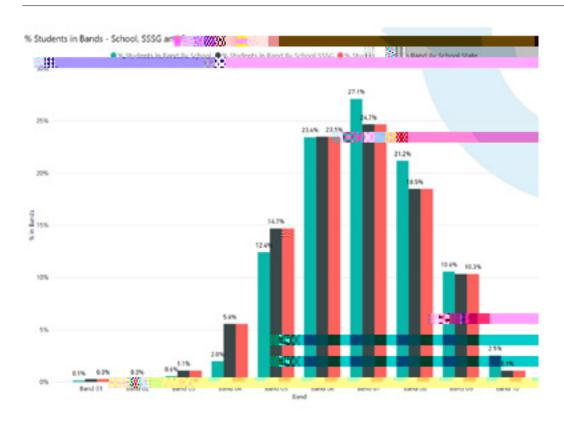




F ⊠ 10.3: ⊠9 2018 - Ac



F ⊠ 10.4: ⊠7 2018 - Ac





F. 🛮 10.5 . 🔻 9 A 🖾 . NA AN c 🖾 🜊 🖾

 $F \quad \boxtimes \ 10.6 \qquad \boxtimes 7 \quad A \quad \boxtimes \quad NA \quad AN \quad c \ \boxtimes \quad _{- \odot} \ \boxtimes$

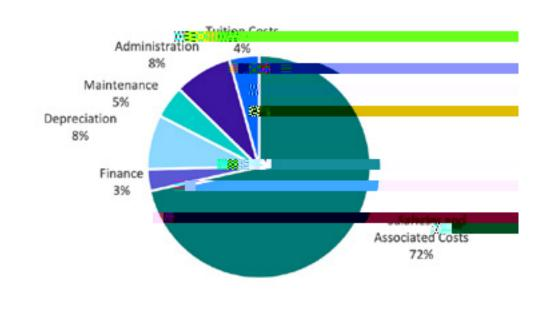


n 11.

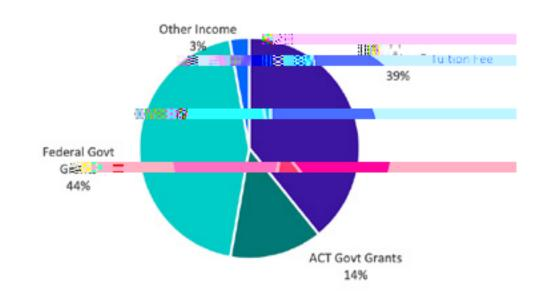


n 12. F

E ⊠ - c ⊠2018



c - c ⊠2018



is report was prepared by Rachel Davies, Deputy Principal, with contributions from other members of the College Executive and sta , June, 2019